

2011, 6M 2012 Results & Strategic Outlook for 2012

HSBC's 12th Annual CEEMEA Investor Forum



London | 03 September 2012



Disclaimer

This presentation does not constitute or form part of any offer or invitation to sell or issue, or any solicitation of any offer to purchase or subscribe for any shares or other securities representing shares of IDGC of Centre, nor shall it or any part of it nor the fact of its presentation or distribution form the basis of, or be relied on in connection with any contract or investment decision.

The information in this presentation includes forward-looking statements. These forward-looking statements include all matters that are not historical facts, statements regarding the intentions of IDGC of Centre, beliefs or current expectations concerning its results of operations, financial condition, liquidity, prospects, growth, strategies, and the industry in which IDGC of Centre operates. By their nature, forward-looking statements involve risks and uncertainties, including, without limitation, the risks and uncertainties to be set forth in the prospectus, because they relate to events and depend on circumstances that may or may not occur in the future. IDGC of Centre cautions you that forward looking statements are not guarantees of future performance and that the actual results of operations, financial condition and liquidity of IDGC of Centre as well as the development of the industry in which the Company operates may differ materially from those made in or suggested by the forward-looking statements contained in this presentation. In addition, even if the Company's results of operations, financial condition and liquidity and the development of the industry in which the Company operates are consistent with the forward-looking statements contained in this presentation, those results or developments may not be indicative of results or developments in future periods.

In addition to the official information on the activity of IDGC of Centre, this presentation contains information obtained from third parties. This information has been obtained from sources which, according to IDGC of Centre, are reliable. Nevertheless, we do not guarantee the accuracy of this information, which may be abbreviated or incomplete. All opinions and estimates contained in this material reflect our view on the day of publication and are subject to change without notice. IDGC of Centre shall not be liable for the consequences of use of the views or statements, or incomplete Information contained in this presentation.

IDGC of Centre undertakes no obligation to revise or confirm the forward-looking statements and assessments, as well as to update information contained in this presentation.

Despite the fact that prior to 31.03.2008 IDGC of Centre was not an operating company, this presentation contains the consolidated data on all Distribution Grid Companies of the service area of IDGC of Centre, including for the period up to 31.03.2008. The information about the financial and operational data on the Company was received as the sum of the corresponding indicators of 11 Distribution Grid Companies, which were consolidated with IDGC of Centre. Despite the fact that in 2006 and 2007 under the control of IDGC of Centre (at that time IDGC of Centre and Northern Caucasus) there were more than 11 companies, for correct comparison of the information for these periods the information is shown for 11 Distribution Grid Companies in the current configuration.







Industry Structure

POWER SECTOR RESTRUCTURING 2003-2007





Generation (Electricity and Heat Production)

- Hydro Power Plants
- Heat Power Plants
- TGKs
- OGKs

Infrastructure

- Market Council
- System Operator

Supply (Electricity Trading)

- Retailers
- Others

Transmission (High Voltage Grids)

Federal Grid Company

Transmission grid >220 kV

Distribution (Low Voltage Grids)

Holding IDGC (MRSK)

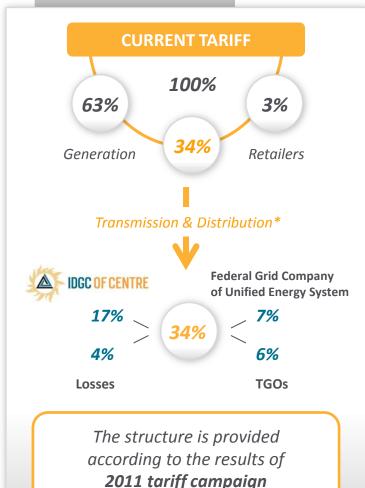
Transmission & Distribution grids <110 kV

■ 11 IGDCs (MRSKs)

•

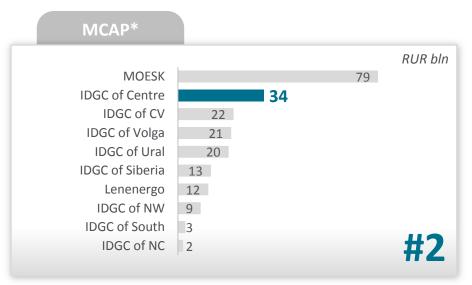
- 7 retailers
- 5 DGCs
- others

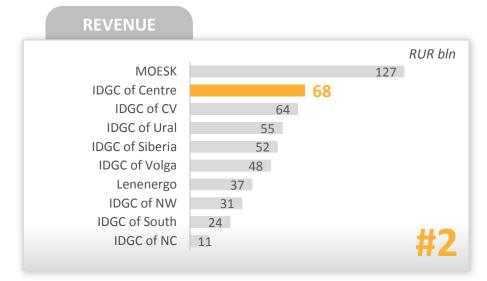
TARIFF STRUCTURE*

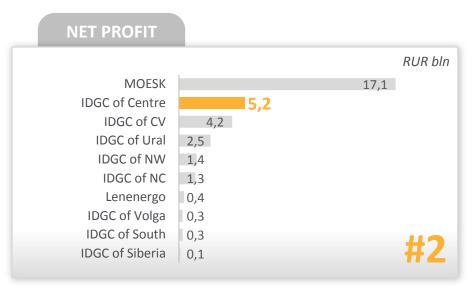





Benchmark Among MRSKs (RAS 6M2012)









^{*} Market capitalization, indicative as at March 2012



Map of IDGC of Centre. Overview

BRANCHES OF IDGC OF CENTRE

- 1 Belgorodenergo
- 2 Bryanskenergo
- 3 Voronezhenergo
- 4 Kostromaenergo
- **5** Kurskenergo
- 6 Lipetskenergo
- 7 Orelenergo
- 8 Smolenskenergo
- 9 Tambovenergo
- 10 Tverenergo
- 11 Yarenergo

IDGC of Centre is a natural monopoly, its tariff rates are regulated by the Federal Tariff Service



KEY INDICATORS

MCap* RUR bln	23,4
Revenue (IFRS) \$ mln	727,6
Revenue (IFRS) RUR bln	34,2
Length of conductors 0.4 – 110 kV thousand km	366,1
Length of cables 0.4 – 110 kV thousand km	9,4
Substation capacity:	
35 – 110 kV MVA	32 187
6 – 10/0,4 kV MVA	15 498
Staff number**	31 619
Number of shareholders***	16 775

^{*} As of 30.08.2012

^{**} IFRS, 6M 2012

^{***} indicative as at 04 July, 2012 (record date)



Strategic Priorities

Quality, Reliability & Innovations



- Implementation of SAIDI*/ SAIFI** indicators calculation system in accordance with international standards
- Implementation of **asset management methodology**, integration of asset management system with geo-informational system (technical risk management)
- Reduction of **technical and commercial losses** (implementation of smart metering systems)

Market Share



- Increase of the market share in the regions of the Company's service area
- Consolidation of **grid assets** (TGOs, ownerless grids)

Investment Activity



- Increase of **transparency** and **efficiency** of the procurement process
- Use of typified project solutions
- Use of a system approach to evaluate and approve investment projects
- Increase of monitoring of the performance of work by contractors

Operating Activity



- OPEX optimization, reducing costs under control
- Governance improvement: implementation of an optimized KPI system for top-management
- · Optimization of systems and processes in operation and maintenance
- · Development of additional energy service areas

Investment Appeal

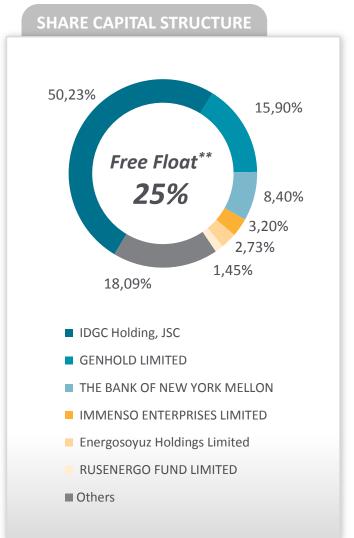


- Implementation of the policy of stable dividend payments
- Implementation of a complex of measures to improve the liquidity of shares
- Access to foreign trading floors
- Start of an option program
- Possibility of **privatization** of the Company within the development strategy of IDGC Holding



Company Structure & Major Shareholders





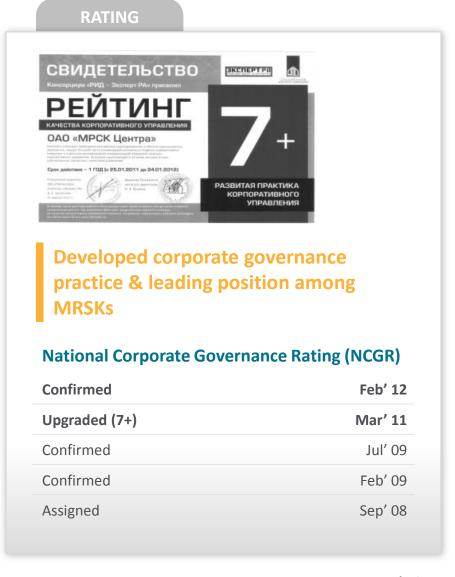
^{*} including the State share 0,46%

^{**} according to the MICEX Index Committee



Corporate Governance & Rating





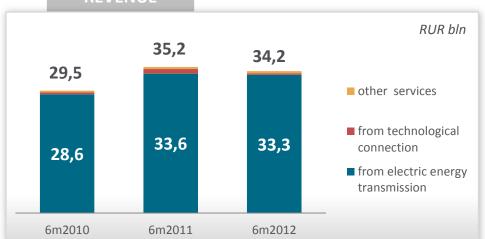






Financial Performance (IFRS 6M)

REVENUE



6m2012

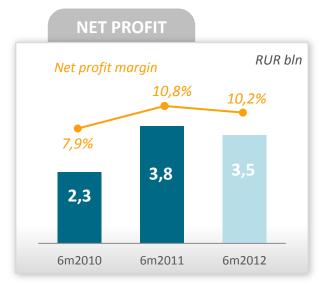
Indicator	6M 2011	6M2012	%
Revenue, incl.:	35,2	34,2	(2.8%)
revenue from electric power transmission	33,6	33,3	(0.9%)
revenue from TC	1,1	0,4	(63.6%)
revenue from other services	0,5	0,5	0.0%
EBITDA	8,6	9,1	5.8%
Net profit	3,8	3,5	(7.9%)

24,4% 26,6% 26,1 8,6 9,1

6m2011

EBITDA

6m2010

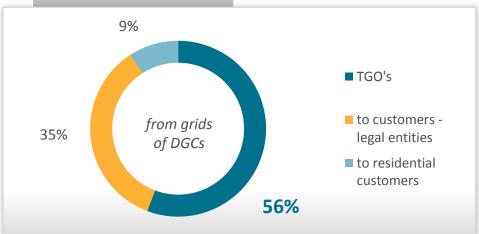




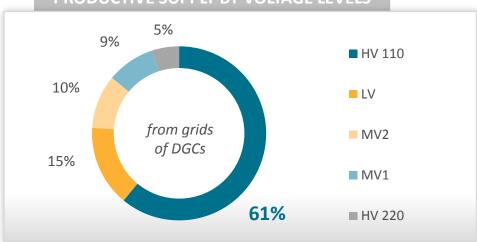


Key Operating Indicators

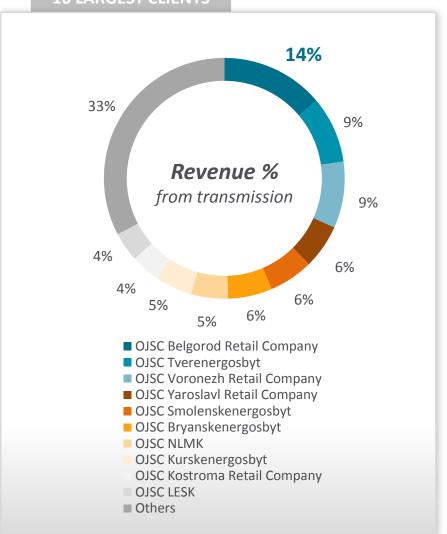
PRODUCTIVE SUPPLY



PRODUCTIVE SUPPLY BY VOLTAGE LEVELS



10 LARGEST CLIENTS



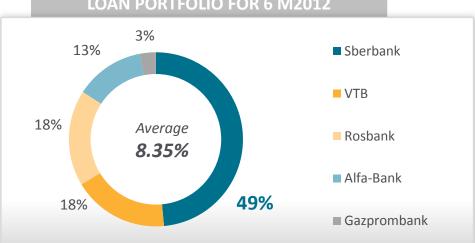


Loan Portfolio & Credit Rating

NET DEBT / EBITDA*



LOAN PORTFOLIO FOR 6 M2012



CREDIT RATING HISTORY



Standard&Poor's

Confirmed	May' 12
Confirmed	Feb' 12
Confirmed	Jul' 10
Assigned (level BB-/ruAA-)	Nov' 10

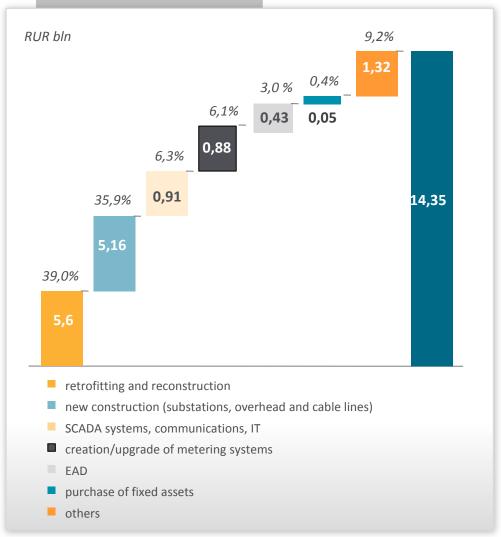
National Rating Agency (NRA)

Confirmed (outlook "positive")	Dec' 11
Upgraded (level AA-)	Dec' 10
Confirmed	Oct' 10
Upgraded (level A+)	Sep' 08
Assigned (level A)	Aug' 07

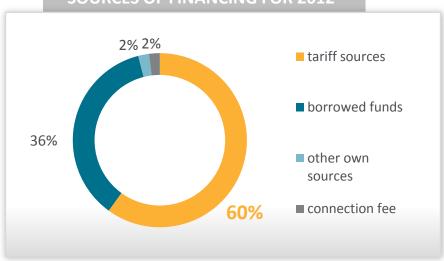




CAPEX AREAS IN 2012



SOURCES OF FINANCING FOR 2012*



Period	Commissioning,	Commissioning of power on fixed assets	
	RUR bln	km MVA	MVA
2009	6,5	2 414	877
2010	12,2	4 155	1 050
2011	15,2	4 630	1 490
2012 (F)*	14,3	4 010	811

^{*} according to the approved Investment Program for 2012







Return on Invested Capital Method (RAB-regulation)

Since January 01, 2009 IDGC of Centre has been among the first Russian energy companies to start the transition to a new regulatory system in the regions of its service area The size of invested capital of IDGC of Centre (taking into account Yargorelectroset, JSC) is **RUR 118 bln** (the average rate of revaluation ~2,4). The fair evaluation was performed by **the Consortium of Independent Appraisers**, which includes ZAO Deloitte&Touche CIS

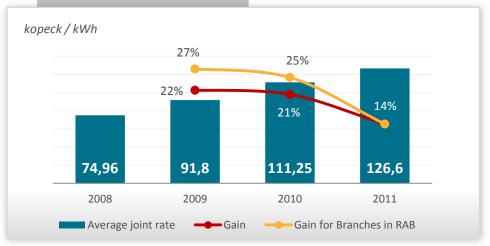
In 2011, IDGC of Centre completed the transition of its branches & subsidiaries to RAB

2011 2009 2013 2010 2012 2014 2015 01.01.2009 31.12.2011 Belgorod, Tver, Lipetsk The 2nd long-term regulation period up to 2016 for Belgorod and Lipetsk 01.01.2010 31.12.2012 Prolongation up to 2015 (3+2) Kursk, Yaroslavl 01.11.2010 31.12.2014 Bryansk, Orel 01.01.2011 31.12.2015 Voronezh, Kostroma, Smolensk, Tambov & Yargorelectroset, JSC



Goals & Results of the Transition to RAB

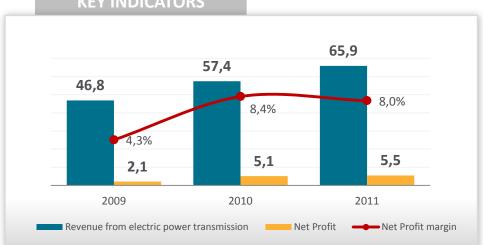
AVERAGE JOINT RATE



Goals of return on invested capital method (RAB)

- provides a clear relationship between customers, shareholders (investors) and the Company
- rates are approved for a long-term period (3-5 years) of regulation
- creation of incentives to improve operating performance of the Company
- provision of an opportunity to return on investment in assets and receive income

KEY INDICATORS



Results of RAB implementation

- additional electric grid capacity for connections
- improvement of the quality of service and reliability of electricity supply
- the load in the tariff for return on investment is distributed in the long run
- inflow of additional investment in the region
- increase of revenue at a faster pace





RF Government approved Decree #1178 of December 29, 2011 "On the pricing of regulated tariffs in the Electric Power Industry"



The following regulations to be amended

- Order of the FTS of Russia of 01.09.2010 # 218-e/5 "On amendments to Order of the Federal Tariff Service of 15.08.2008 # 152-e/15 "On approval of the rate of return on invested capital"
- Order of the FTS of Russia of 26.06.2008 # 231-e "On approval of guidelines to regulate rates using the method of return on invested capital"
- Order of the FTS of Russia of 18.08.2010 # 183-e/1 "On approval of the agreement procedure by the Federal Tariff
 Service of proposals of executive bodies of subjects of the Russian Federation in the field of rate regulation in
 respect to the transition to the regulation of rates using the method of return on invested capital ..."



December 2011

December 2012

before January 01, 2012

The establishment by regional regulatory authorities of the uniform (joint) rates for the period from 01.01.2012 to 30.06.2012 at the level ≤ 2011 (subject to the execution of Government Decree # 1172)

ACCOMPLISHED

before April 01, 2012

Adoption of decisions by regional regulators:

- on establishment of the revised from 01.07.2012 of longterm parameters of RAB-regulation (LPR) and their agreement with the FTS of Russia;
- on establishment of tariffs for electric energy transmission services in the second half of 2012, provided not exceeding the 11% average growth of the joint tariff rate in relation to the level set from 01.01.2012. Further up to 2017 the growth of rates shall be at the level of Statistical Department of the Ministry of Economic Development (10% per year)

IN PROGRESS

before July 01, 2012

The new tariff decisions will become effective







Consolidation of Electric Grids

Target / Program



- Providing the share on the electric grid services market in the regions of the service area with not less than 97% by 2015
- Long-term target program for the consolidation of power grid assets have been developed and approved (power grid assets consolidation plan for 2012 - 2015)

Methods & Advantages of Consolidation



- Company consolidates the assets primarily in 3 ways: acquisition of power grid property, long term property rent, purchase of shares of power grid companies
- The basic advantages of consolidation are as follows: implementation of a unified technical policy, the development of a unified scheme of long-term development of power grids, improving the reliability of electricity supply to consumers of all categories, increasing of power grid transmission capacity

Plans for **2012 - 2015**

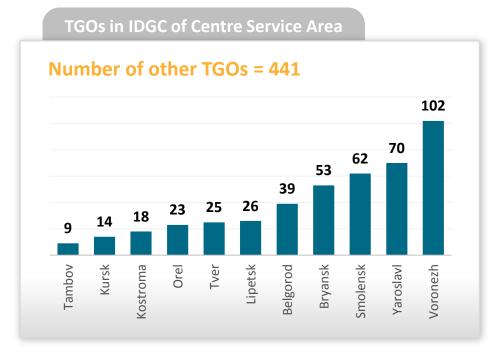


- It is planned to continue consolidating municipal power grid assets in some regions where the Company operates
- Program provides working with more than 5 000 owners

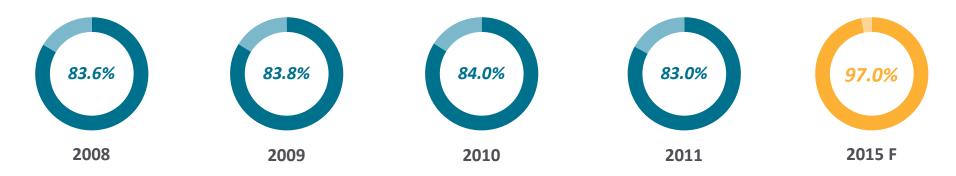


Plans for Consolidation of Grid Assets

- The other TGOs' average share in revenue in IDGC of Centre service areas 17%
- Required Gross Revenue (RGR) of the Company due to the assets consolidation in regions may increase to RUR 10 billion by 2015, RGR share may grow up to 97%
- One of the key goals of the Company is the integration of power grid assets that will allow:
 - increasing the reliability level of power supply
 - enlarging the electric energy distribution sales market
 - improving the quality of customer service
 - balancing the tariff on electric energy transmission

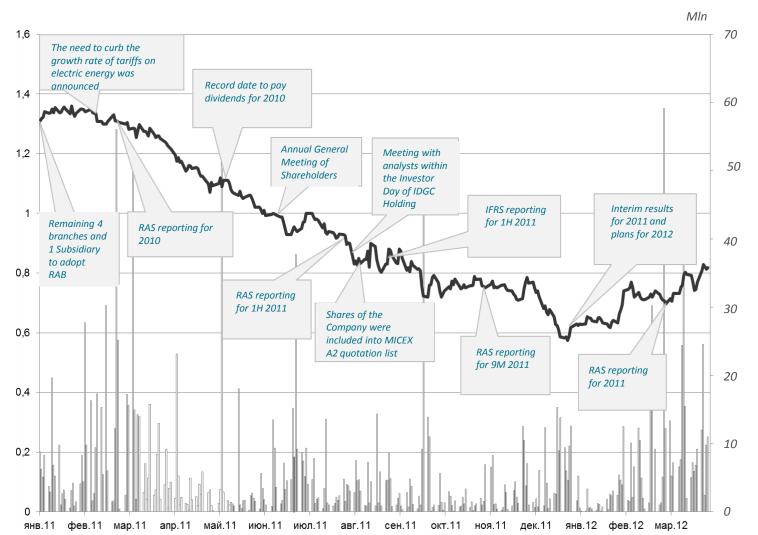


Dynamics of the Company's Share in the Electric Power Transmission Market (in terms of money)





Dynamics of Shares, Trading Volume& Key Events of 2011-2012



Multipliers			
Current (RAS)	MRKC	RF peers	INTL peers*
P/E	6,6	7,8	13,2
EV/EBITDA	3,8	3,9	8,0
EV/S	0,8	0,6	1,3
EV/RAB	0,44	0,44	1,28

Start of trading:

May 21, 2008

Quotation list:

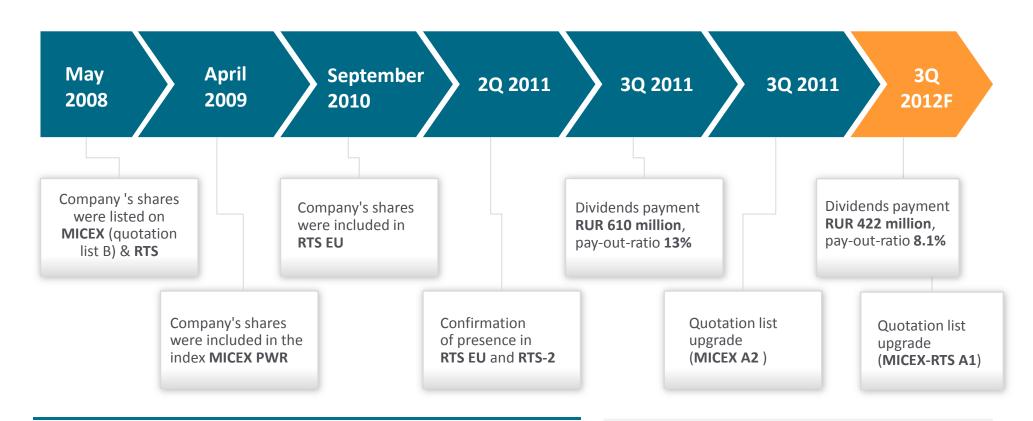
A2 (MICEX)

Shares of IDGC of Centre are part of the calculation base in the indices:

MICEX PWR
MICEX SC



Stock Performance & Liquidity Increase



Payment of Dividends for 2012

Total, RUR million	422
Net Profit share	8%
Dividend yield (as at 31.07.2012)	1,33%

Company's priorities for 2012

- stable dividend policy
- quotation list upgrade (MICEX A1)
- depositary receipts launching
- inclusion in international indexes
- launching of option program

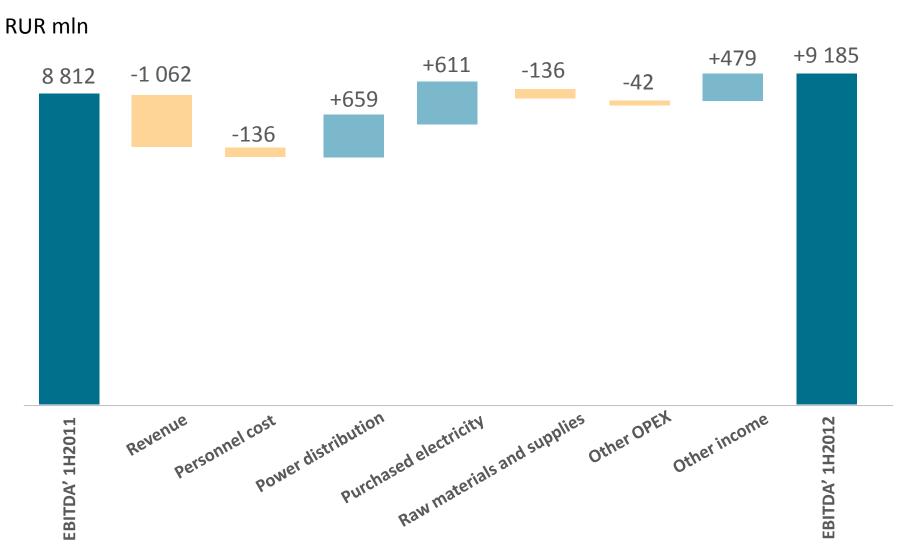




Appendix



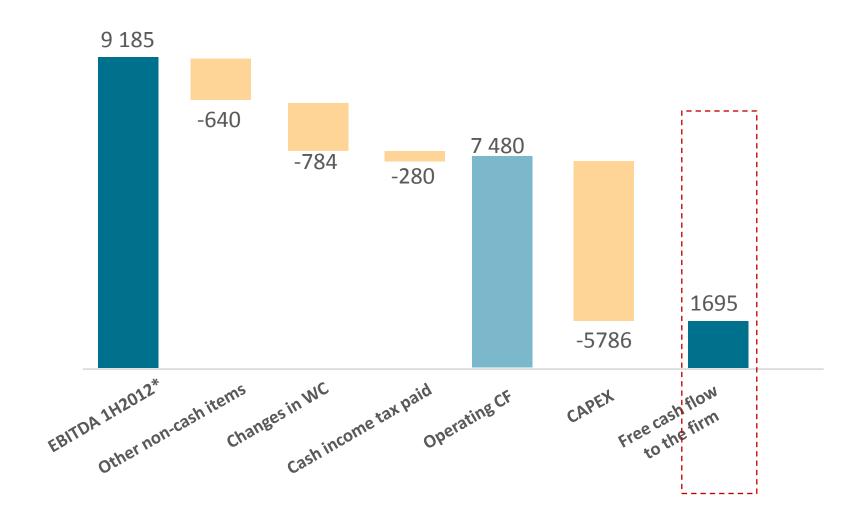
Reported EBITDA 1H2012 Analysis



^{* -} EBITDA calculated as results from operational activities and amortization (not adjusted)

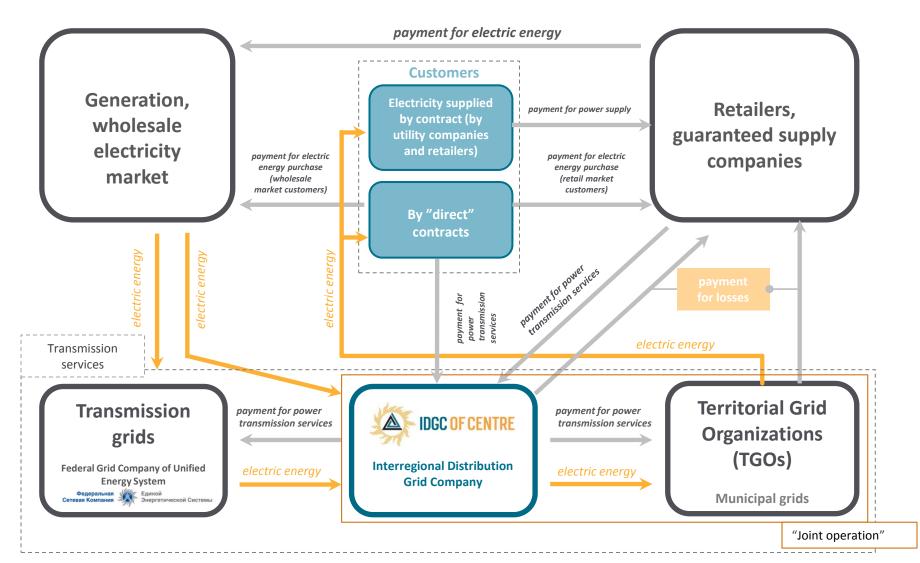


Cash Flow Statement 6M 2012 Analysis





Business Model of the Company









Head of Investor Relations

Tatiana Miroshnichenko +7 915 075 12 38 ir@mrsk-1.ru, Miroshnichenko.TN@mrsk-1.ru

IDGC of Centre

4, 2nd Yamskaya Str., Moscow, Russia 127018 T: +7 495 747 9292 F: +7 495 747 9292

Tickers:

MICEX-RTS: MRKC
Bloomberg: MRKC RX
Reuters: MRKC.MM

www.mrsk-1.ru/ru/investors

Presentations and subscription

http://mrsk-1.com/en/investors/presentations/





