



Key strategic priorities for 2011-2015, financial results for 2010 & 1H 2011 (IFRS)



8th Annual Emerging European Investment Conference London, September 7-8 2011

Disclaimer



The information in this presentation was received from the sources, which in opinion of IDGC of Centre ("the Company") are reliable. Nevertheless, we do not guarantee the accuracy of the given information, which may be short or incomplete. All opinions and estimations contained in the present material reflect our opinion at the date of publication, and are subject to the change without any notice.

This presentation does not constitute or form part of any offer or invitation to sell or issue, or any solicitation of any offer to purchase or subscribe for, any shares or other securities representing shares in the Company, nor shall it or any part of it nor the fact of its presentation or distribution form the basis of, or be relied on in connection with any contract or investment decision.

The information in this presentation includes forward-looking statements. These forward-looking statements include all matters that are not historical facts, statements regarding the Company's intentions, beliefs or current expectations concerning, among other things, the Company's results of operations. financial condition, liquidity, prospects, growth, strategies, and the industry in which the Company operates. By their nature, forward-looking statements involve risks and uncertainties, including, without limitation, the risks and uncertainties to be set forth in the prospectus, because they relate to events and depend on circumstances that may or may not occur in the future. The Company cautions you that forward looking statements are not guarantees of future performance and that its actual results of operations, financial condition and liquidity and the development of the industry in which the Company operates may differ materially from those made in or suggested by the forward-looking statements contained in this presentation. In addition, even if the Company's results of operations, financial condition and liquidity and the development of the industry in which the Company operates are consistent with the forward-looking statements contained in this presentation, those results or developments may not be indicative of results or developments in future periods

The Company does not bear the responsibility for consequences of use of opinions containing in the present report or applications, or for incompleteness of the information. No person is under any obligation to update or keep current the information contained herein.

By attending the presentation you agree to be bound by the foregoing limitations.



I.

Key strategic priorities for 2011-2015

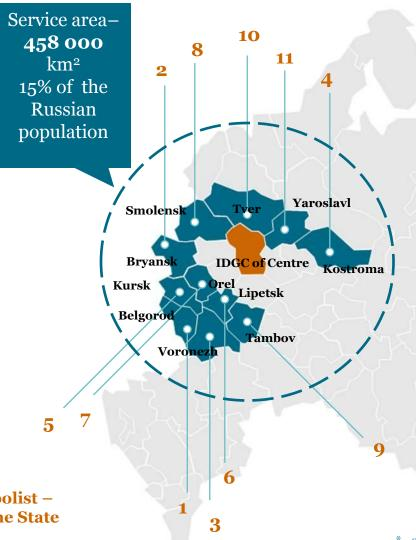
Chief Executive Officer – **Dmitry Gudzhoyan**

Introduction



IDGC of Center

- 1 Belgorodenergo
- 2 Bryanskenergo
- 3 Voronezhenergo
- 4 Kostromaenergo
- 5 Kurskenergo
- 6 Lipetskenergo
- 7 Orelenergo
- 8 Smolenskenergo
- 9 Tambovenergo
- 10 Tverenergo
- 11 Yarenergo



	2010
MCap, RUR billion as at September 02, 2011	36
Revenue (IFRS) RUR billion	61
Length of lines, km thousand*	365
Substation capacity, MWA	
35-110 kV	31 404
6-10/0.4 kV	15 192
Staff number	30 906
Number of shareholders**	16 775

The Company is a monopolist – tariffs are regulated by the State

^{*-} overhead power lines 0.4-110 kV

^{** -} as at 12.05.2011 - the date of registry closed





09.2010

11,2010

12,2010

01.2011

06.2011

08.2011

12.2004 2009





The first stage of

program is









Board of directors approved the Regulations on the dividend policy based on a system executing a set of criteria

December'04

As part of RAO UES reforming IDGC of Centre and North Caucasus had been registered for **RGC** integration

April '07

The final structure of the Company Smart Grid had been accepted, including 11 regional grid companies completed in of central Russia (the decision of Belgorod The board of directors of RAO UES)

March '08 Affiliation of RGCs May '08 Listing on MICEX and RTS 5 years RAB tariff system had been adopted in Orelenergo and Bryanskenergo iRAB amounts USD 3.9 billion (RUR 118 bln)

> The company acquired 100% of Yargorelectroset, the share of IDGC of Centre in regional grid assets increased to 90%

Successful implementation of the business plan and the investment program for 2010, the actual volume of CAPEX amounted to 103% of the plan –USD 401 million (RUR 12 billion)

> 5 years RAB tariff system adopted in Kostromaenergo, Tambovenergo, Voronezhenergo, Smolenskenergo and Yargorelectroset

The AGSM approved USD 20.1 million (RUR 611 million) of dividend payment (the pay-out ratio - 12.6%).

The Company fulfilled its obligations to pay dividends on 17.08.2011

> Company stocks moved across to MICEX quotation list A2. Company confirmed 7+ rating of corporate governance (on the national scale) the highest among all IDGCs.

Company reported 1H2011 IFRS financials. demonstrating material growth throughout the reporting period across key financial indicators

Strategic goals



Consolidation of power grid assets

1

Improvement of quality and reliability of customer services

2

Improving the efficiency of operating activities

3

Consolidation of TGCs and abandoned power grids in regions

- Management of inefficient owners' power grids
- Settlement of the "last mile" and the tariff rates growth in the regions of TGCs
- Reliable sources of technical and commercial losses calculation system established
- Replacement of lines and transformers on the basis of economic expediency
- Implementation of the innovative projects (smart grid, smart metering)
- Increasing of the reliability indicators (SAIDI, SAIFI)
- Working in accordance with the RAB methodology
- Assets management program (unified technical policy)
- Improving the procurement process
- Optimization of the management structure

Improvement of the Company's equity story

- Shareholder value growth through meeting strategic goals 1-3;
 - Share liquidity program implementation;
 - Possible privatization in 2013-2014



Company structure and key shareholders

Russian Federation



IDGC Holding

50.23%

Minor shareholdres

49.77%*

Group of companies

IDGC of Center, JSC



11 operating

business

units



Subsidiaries – 100%



Energetik, JSC

51%



YarESK, JSC

-November 11, 2009

Energetik, JSC acquired the controlling stake of YarESK, JSC, which is target company for consolidation of power grid assets in Yaroslavl region

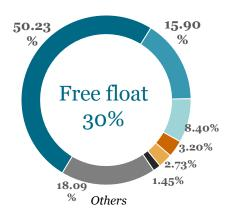
Yargorelectroset, JSC

Yargoreletroset, JSC is the largest Territory Grid Organization in the Central Federal Region. The result of acquisition of the 100% stake is that IDGC of Center now controls more than 90% of power grid assets in the Yaroslavl region

Energy service company, JSC

The main activities are providing saving energy services, energy efficiency

Share capital structure, %



- IDGC Holding, JSC
- Jamica Limited
- The Bank of New York Mellon
- Immenso Enterprises Limited
- Energosoyuz Holdings Limited

Rusenergo Fund Limited

 $\mbox{*}$ - including the State share 0.46%



Share capital structure and corporate governance

Developed corporate governance practice, leading posit ion among IDGCs -



Outer control for financial activities of the Company

General Meeting of Shareholders

Strategic governing body:

Supreme governing body:

Board of Directors

5 Committees:

Management board

Chairman of the Management Board– General Director

Internal Control and Audit Department

Inner control for financial activities of the Company

Committee on Strategy

Committee on Audit

Committee on personnel

Committee on reliability

Committee on TC*

** National rating of corporate governance

History of IDGC of Center corporate rating on the national scale

NRCG**

Confirmed (7+)
Upgraded (7+)
Confirmed
Confirmed
Confirmed
February' 09
Assigned
September' 08

^{* -} technological connection



M&A projects - grid assets integration

TGCs in IDGC of Centre service area

Amount of other TGCs = 441

The other TGCs' average share in revenue in IDGC of Centre service areas – 20%;

- Required Gross Revenue (RGR) of the Company due to the assets consolidation in regions may increase to RUR 10 billion by 2015, RGR share may grow by 97%;
- One of the key goals of the Company is the integration of power grid assets that will allow:
- increasing the reliability level of power supply
- enlarging the power distribution sales market
- improving the quality of customer service
- balancing the tariff on power distribution

120 102 100 80 62 60 40 23 25 26 20 Belgorod Bryansk Kursk Orel Tver Lipetsk Smolensk Yaroslavl Kostroma Tambov

Share of the Company in the power transmission market, **2007-2015**F

	2007	2008	2009	2010	2015F
Market share in terms of money	83%	83.6%	83.8%	84%	97%





Target/ Program

- Providing monopoly on power grid services market in the regions of presence with more than 97% share;
- Long-term target program for the consolidation of power grid assets have been developed and approved (power grid assets consolidation plan for 2011 - 2015)

Methods and advantages of consolidation

- Company consolidates the assets primarily in 3 ways: acquisition of power grid, long term property rent, purchase of shares of power grid companies;
- The basic advantages of consolidation are as follows: implementation of a unified technical policy, the development of a unified scheme of long-term development of power grids, improving the reliability of electricity supply to consumers of all categories, increasing of power grid capacity

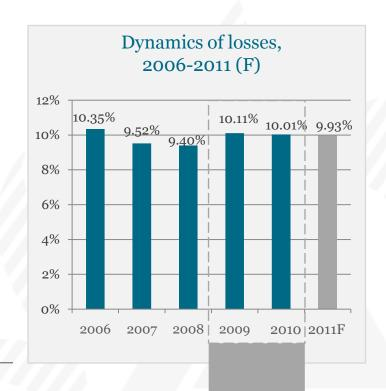
Plans for 2011-2015

- It is planned in 2011 to consolidate municipal power grid assets of the Voronezh region, to acquire the property in the Lipetsk region and to consolidate the assets in the Tver region;
- Program provides working with more than 5 thousand owners





Year Output kW (thousand) 2006 6 238 2007 5 932 2008 5 875 2009 5 977 2010 6 230 2011F 6 237		
2007 5 932 2008 5 875 2009 5 977 2010 6 230	%	Change, p.p.
2008 5 875 2009 5 977 2010 6 230	10.35	
2009 5 977 2010 6 230	9.52	(0.83)
2010 6 230	9.40	(0.12)
	10.11	0.71
2011F 6 237	10.01	(0.10)
	9.93	(0.08)



- Reduction of losses the priority target for the management
- Implementation of renovation program and modern metering systems will allow IDGC to reduce losses by 1% by 2015

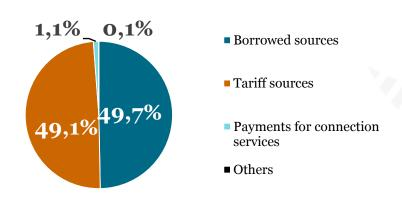
Increase of losses was a result of implementation of integration program, introduction of common technical requirements for all subsidiaries will allow to reduce losses!

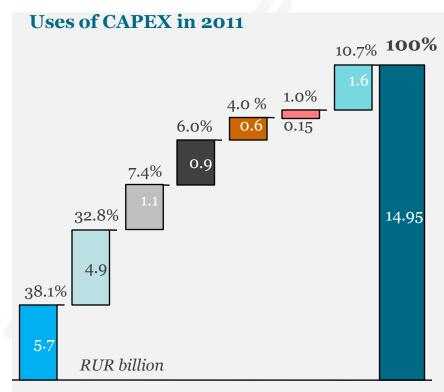


Expected CAPEX for 2011-2015 amounts to RUR 102 billion*

Year	Development, RUR billion	Commissioning, RUR billion
2011F	14.95	15.68
2012F	17.58	18.84
2013F	20.82	20.82
2014F	23.92	23.93
2015F	24.57	24.15

Sources of finance in 2011





- Replacement of the main power equipment
- New construction(substations, overhead и cable lines)
- □ ASMD systems, connection, IT
- - Developing/Modernization of accounting systems
- Modernization and reconstruction
- Acquisition of power grid systems
- Others

 $^{^{}st}$ - in accordance with the adjusted IP, planned for approval in September, 2011



The development of energy-saving technologies –Energy Service Company, JSC

The Program of the RF Government -"Energy-saving and enhancement of power efficiency for the period up to 2020"





Share in the authorized capital -100%

Energy Service Company, JSC

Key goals of establishment

Key tasks

- 1
- Diversification of the Company's operations, strengthening its market positions, increase of revenues;

efficiency of IDGC of Centre.

- Formation of the competence center for the implementation of measures for energysaving and power efficiency based on Energy Service Company (design and construction of facilities using energyefficient technologies);
- Formation of the resource base of highly qualified personnel and technology for implementation of the repair program and the program of energy-saving and power

- Conducting energy audits, evaluation and reduction of energy losses of consumers;
- Implementation of service and maintenance functions to ensure stable and reliable operation of power facilities;
- Work on the analysis of new projects and existing utility systems and equipment (expert review);
- Development of design and estimate documentation and its coordination (examination) in the supervisory bodies;
- The activities within energy service contracts.

3



Attractive target for investments

RAB regulation

- Transition to RAB is a vigorous driver for increase in operational efficiency and decrease in costs per unit
- The first IDGC among others which transferred all its branches to RAB: 2009: 3 branches, 2010: 4 branches, since 01.01.2011: 4 branches
- High level of RAB USD 4.0 billion (RUR 121 billion as at 01.01.2011)
- Capital formation rate is lower than profitability rate of invested capital

Strong team of managers

- Developed and implemented KPI system
- Strong financial performance **positive dynamics** on all key financial and operating indicators for 4 years
- Transparent system of corporate management (7+ corporate governance rating on national scale)

Prospects of growth

- Investment history of distribution grid complex attracts high attention of analysts and investors:
 - on 21.06.2011 Annual General Meeting of Shareholders approved dividend payments for 2010 in amount of USD 20.05 million (RUR 610 million)
 - sector is significantly undervalued as compared to foreign peers



II.

Financial results for 2010 & 1H2011 (IFRS)

Chief Financial Officer - Konstantin Orlov

Key IFRS financial indicators 2008 - 2011

Key indicators 2008-2010 and 1H2011 (IFRS)

RUR billion	2008	2009	2010	CAGR
Revenue	43.7	49.3	60.6	17.8%
Revenue growth		12.8%	22.9%	
EBITDA	8.8	8.6	12.4	18.7%
EBITDA margin	20.2%	17.4%	20.5%	
Net Income	2.8	2.1	5.1	35.0%
Net margin	6.4%	4.3%	8.4%	
Net Debt	9.3	10.8	14.7	25.6%
Net Debt/EBITDA Sources: Companu's data, KPMG, auditor.	1.1	1.3	1.2	5.8%

1H2010	1H2011	Growth, %
29.5	35.2	19.2%
28.6	33.6	17.6%
5.7	8.6	49.9%
19.3%	24.3%	5 p.p.
2.3	3.8	63.7%
7.9%	10.9%	3 p.p.
14.7	11.4	-22.4%

Sources: Company's data

Key operating drivers in 1H2011:

•The control for final commercial and procurement procedures

•The economy on procurement for 1H2011 amounts about RUR 1.9 billion (about 14% of all procurement procedures)

Staff optimization

•The number of employees reduced by 148 in 1H2011

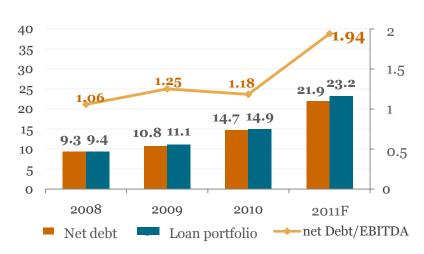
•The conclusion of the single contract between FGC UES and IDGC of Centre

• In April 2011 the working group between UES FGC and IDGC of Centre was created – the single contract on providing the services has been concluded. The principle advantage is that the payment for the services provided is based on balanced capacity. The estimated economical effect is about RUR 1.4 billion per year of reducing the tariff



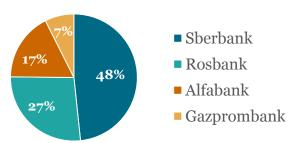
Loan portfolio structure & credit rating

Net debt/EBITDA, RUR billion



Recommended ratio Net Debt/EBITDA = 3

Structure of loan portfolio (%), 2011



Credit rating history



History of IDGC of Centre credit rating

Standard&Poor's

Confirmed	February'11
Confirmed	July '10
Assigned	November'00

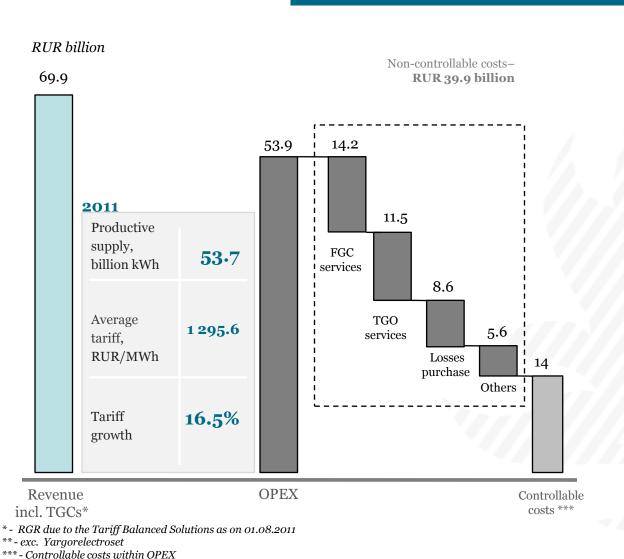
NRA*

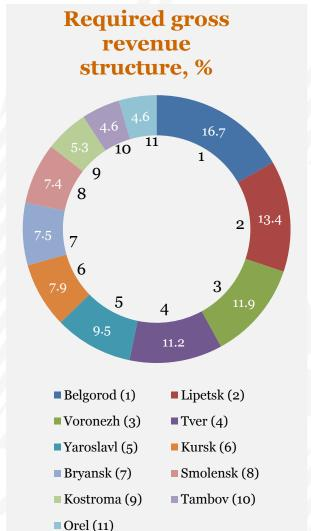
Upgraded to AA-	December '10
Confirmed	October'10
Confirmed	September'09
Upgraded (level A+)	September'08
Upgraded (level A)	August'07

^{*} National Rating Agency



Required Gross Revenue** structure and structure of operating expenditures 2011







IDGC OF CENTRE Stock performance and liquidity increase



Company 's shares were listed on MICEX (quotation list B), RTS Company's shares were included in the index:
MICEX PWR

Company's shares were included in RTS EU* Confirmation of presence in RTS EU and RTS-2

Dividends payment USD 20.05 million (RUR 610 million), MICEX A2 inclusion Launch of option program DR program

Dividends for 2010:

Total (RUR million) 610.9

Net profit share 12.6%

Dividend yield 1.37%

- forecast

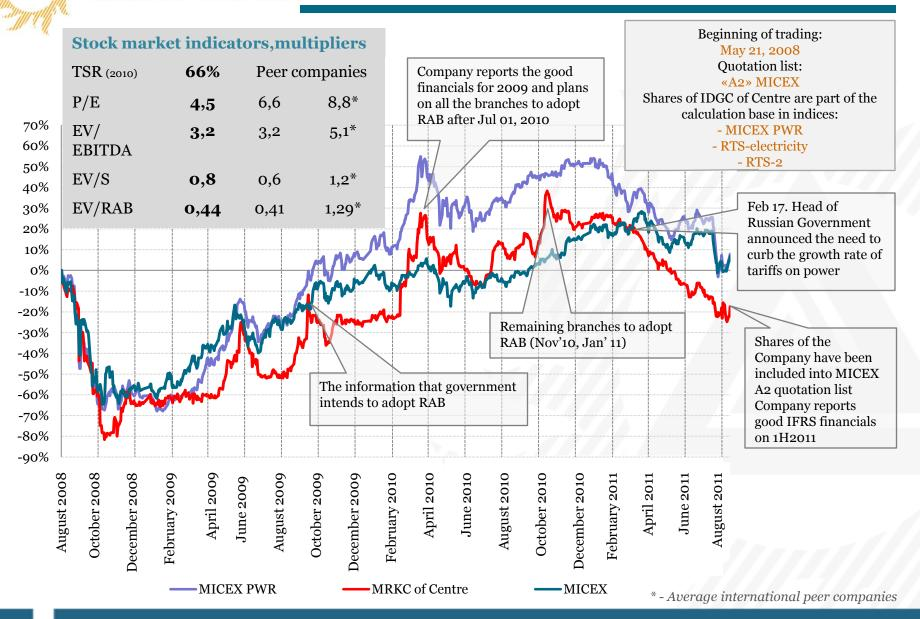
* - RTS energy utilities

Company's priorities for the stock performance improvement:

- Stable dividend policy
- Quotation list update (MICEX A1)
- Depositary receipts launching
- Inclusion in international indexes

IDGC OF CENTRE

Company's shares and sector indexes dynamics





THANK YOU FOR YOUR ATTENTION!

IR specialists will provide you with any additional information upon your request:

ir@mrsk-1.ru

IDGC of Center

4/2, Glukharev Lane, Moscow, Russia 129090 T: +7 495 747 9292 F: +7 495 747 9292 www.mrsk-1.ru

Tickers:

MICEX: MRKC

RTS: MRKC, MRKCG



APPENDIX



RAB adoption. Results

Date of transition

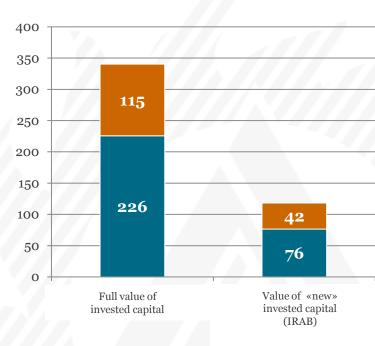
Subsidiaries Total value of invested capital RUR

million

IRAB, RUR million

	Total	340 382	118 162
	Yargorelectroset*	3 969	2 168
	Smolenskenergo	37 041	13 735
from 01.01.2011	Voronezhenergo	38 110	12 650
	Tambovenergo	18 609	5 515
	Kostromaenergo	17 058	7 603
from 01.11.2010	Orelenergo	21 571	6 407
from 01 11 0010	Bryanskenergo	20 045	5 989
from 01.01.2010	Yarenergo	21 586	
C 04 04 0040	Kurskenergo	30 782	
	Tverenergo	55 276	
from 01.01.2009	Lipetskenergo	25 726	10 030
	Belgorodenergo	50 609	19 930
		шшши	

Full value of IC and iRAB



- RAB subsidiaries after 01.01.2011
- RAB subsidiaries before 01.01.2011

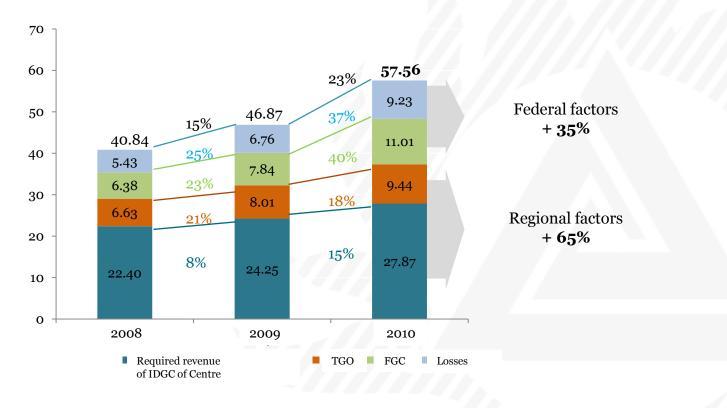
Approved iRAB on subsidiaries – USD 3.9 billion (RUR 118 billion)*

*Including Yargorelectroset 100% stake is owned by IDGC of Center



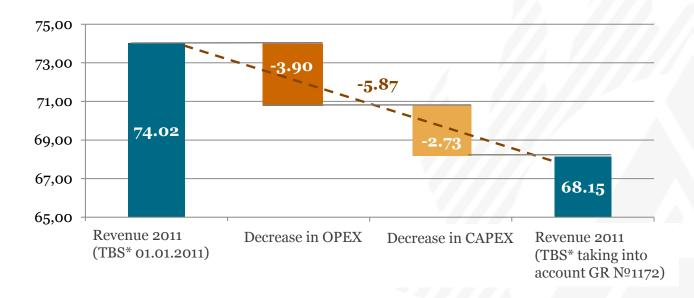
Structure and dynamics of the tariff on power distribution

Revenue dynamics by power distribution tariff 2008-2010, RUR billion





Decrease in RGR in accordance to Government Regulation №1172 offset by lower costs in 2011




Figures	Revenue from services	OPEX	CAPEX	
2011	7 4.00	69 ==	1= 60	
(TBS* 01.01.2011)	74.02	68.77	17.68	
2011 (TBS* taking into account GR №1172)	68.15	64.87	14.95	
Absolute CHNG	-5.8 7	-3.90	-2.73	
*Tariff Balanced Solutions				

IDGC of North Caucasus

18,0





IDGC of South

-3,6